

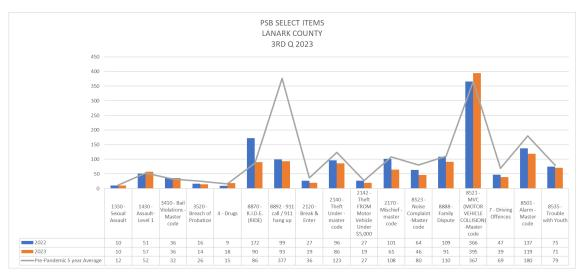
2023 3rd Quarter Report Lanark County OPP

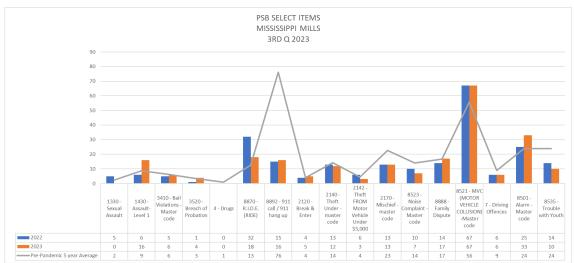
Report to Mississippi Mills

Note

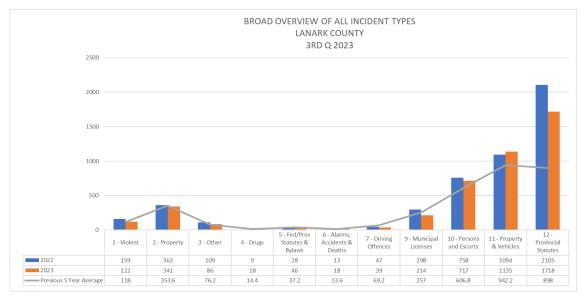
It should be noted that the Covid-19 Epidemic has had a significant influence on offences as well as traffic. Due to various restrictions during the Epidemic, there was considerably less travel as well due to "Lock Down" measures. These various responses appear to have had a particular impact on property and driving related offences in a downward fashion. The Pandemic was declared the 11th of March 2020 and the impacts were obvious for 2020-2021 and to a lesser degree for 2022 offence related incidents. This is particularly relevant when looking at the benchmark occurrences for this report.

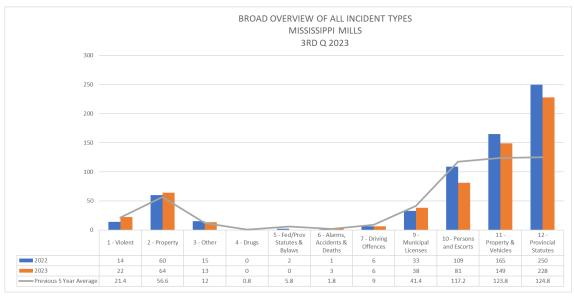
While 2022 did see a start to return to normal it is anticipated that 2023 will see a true return to numbers similar to the pre-pandemic 5-year average for both offences and traffic related occurrences. Writer has updated this report to include a "Pre-Pandemic 5-year Average". Writer has used 2016 – 2020 for the 5-year average.



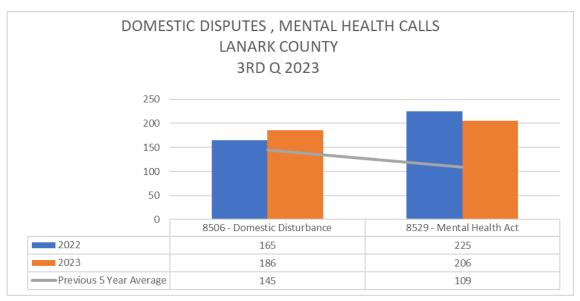


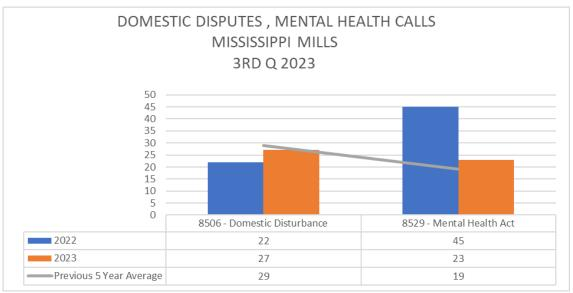




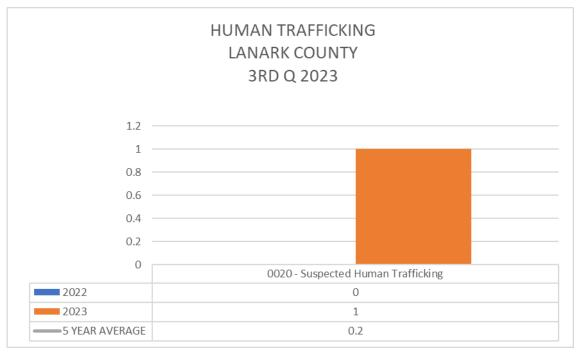








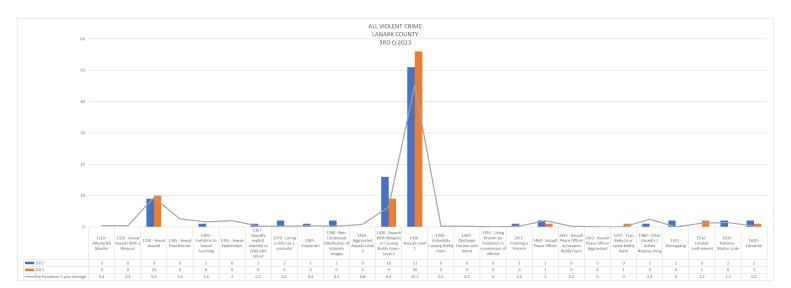


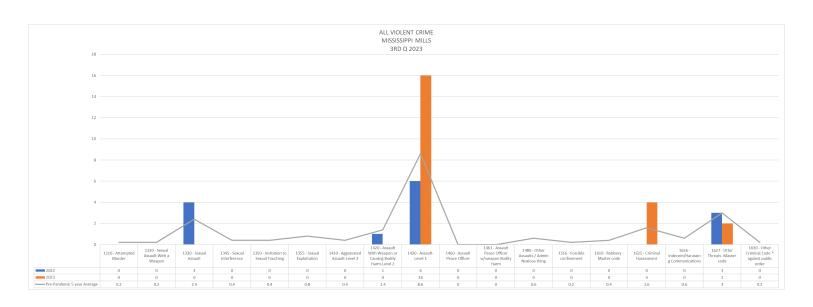




The Lanark County OPP are currently reviewing the Hate Crime reporting. These statistics will be reported at a later date





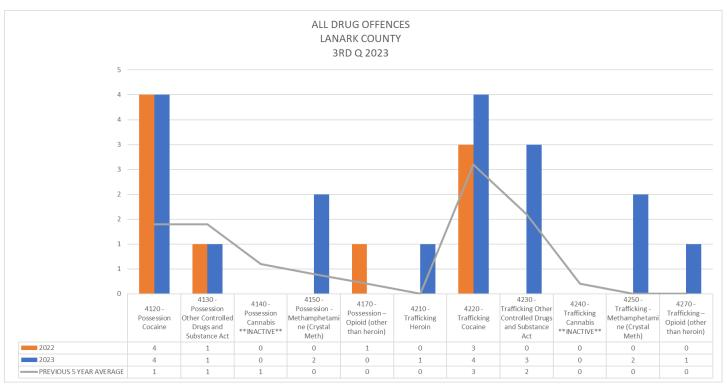






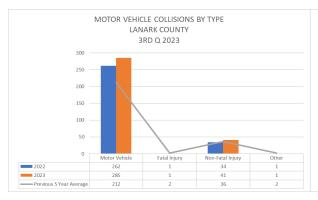




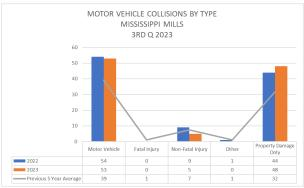

















PATROL LANARK COUNTY 3RD QUARTER

| PATROL TYPE | 2022 | 2023 | PREVIOUS 5 YEAR AVERAGE |
|-------------------|--------|---------|-------------------------|
| Patrol-Cruiser | 1612 | 1475.75 | 2054.5 |
| Patrol-Foot | 314.25 | 280 | 212.7 |
| Patrol-School | 41.75 | 50 | 26.3 |
| Patrol-Aircraft | 7.25 | 1 | 7.3 |
| Patrol-Marine | 188 | 393.5 | 300.6 |
| Patrol-ATV | 41.25 | 63.75 | 18.4 |
| Patrol-Motorcycle | 0 | 0 | 20.5 |
| Patrol-Bicycle | 21.5 | 24.5 | 13.3 |

PATROL MISSISSIPPI MILLS 3RD QUARTER

| 3112 Q31 1111 211 | | | | | |
|-------------------|-------|--------|-------------------------|--|--|
| PATROL TYPE | 2022 | 2023 | PREVIOUS 5 YEAR AVERAGE | | |
| Patrol-Cruiser | 145 | 144.25 | 217 | | |
| Patrol-Foot | 31.75 | 25 | 16 | | |
| Patrol-School | 7 | 9 | 4 | | |
| Patrol-Aircraft | 0 | 1 | 1 | | |
| Patrol-Marine | 8 | 1 | 8 | | |
| Patrol-ATV | 6 | 50.25 | 4.0 | | |
| Patrol-Motorcycle | 0 | 0 | 18.0 | | |